# **SPEC. SHEET**

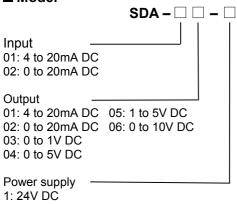
# **DC Current Built-in Signal Conditioner**

Model: SDA

#### ■ Features

- · Easy wiring plug-in socket
- Compact
- Input-Output-Power; 3-port insulation
- · Reduced wiring using the bus plug for power supply

#### ■ Model



### ■ How to order

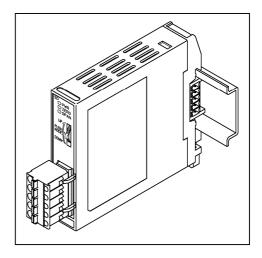
Specify a model: (e.g.) SDA-0101-1

■ Accessories sold separately

Name	Model	Specifications	
Terminal block	ATB-001-1	Power line to bus plug terminal connection.  1.5mm² wire connected, screw attached.	
End plate	AEP-001-1	Fixed at both ends when DIN Rail Mounted.	

# ■ Input specifications

DC current	Shunt resistor	Allowable	
input	Shunt resistor	input current	
4 to 20mA	50Ω	50mA DC or less	
0 to 20mA	2036		



# ■ Output specifications

When the output range lower limit is zero, (even if zero adjustment results in a negative value), the output value will not be negative.

## **DC** current

	Output range	Allowable	Zero	Span
		load	adjustment	adjustment
		resistance	range	range
-	4 to 20mA DC	550 $\Omega$ or less	-2.5 to 2.5%	97.5 to 102.5%
	0 to 20mA DC	550 $\Omega$ or less	0 to 2.5%	97.5 to 102.5%

DC voltage

Out	Output range	Allowable	Zero	Span
		load	adjustment	adjustment
Ian		resistance	range	range
0 to 1	V DC	100k $\Omega$ or more	0 to 2.5%	97.5 to 102.5%
0 to 5	V DC	400k $\Omega$ or more	0 to 2.5%	97.5 to 102.5%
1 to 5	V DC	400k $\Omega$ or more	-2.5 to 2.5%	97.5 to 102.5%
0 to 1	0V DC	600k $\Omega$ or more	0 to 2.5%	97.5 to 102.5%

## ■ Performance

Basic accuracy : Within  $\pm 0.2\%$  of each input span

Response time : 1sec (typical) (0  $\rightarrow$  90%)

Temperature coefficient:  $\pm 0.015\%$ /°C Input resolution : 10000 Output resolution : 10000

Insulation resistance :  $10 \text{M}\Omega$  or more, at 500V DC

(Input - Output - Power) : 2.0kV AC for 1 minute

Dielectric strength : 2.0kV AC for 1 minute (Input - Output - Power)



## ■ Unit specifications

Case Flame-resistant resin Color: Light gray

Polycarbonate Front panel Polycarbonate Base

Spring type plug: Polyamide Color: Green Polyamide Color: Green Bus plug

Adjustment : Mode selection/setting by front dial

for ZERO/SPAN adjustment.

Zero adjustment: ±2.5% Span adjustment: ±2.5%

(1) ZERO indicator lights when the dial is pressed for approx. 3sec, and the unit enters Output ZERO adjustment mode.

(2) SPAN indicator lights when the dial is pressed, and the unit enters Output SPAN adjustment mode.

(3) If the dial is pressed, the unit will revert to Output ZERO adjustment mode (1).

If the dial is pressed for approx. 3sec or no operation occurs for approx. 30sec, the unit leaves adjustment

#### Indication:

PWR Indicator (Green):

Lights when the power to the instrument is turned on. Flashes every 0.5sec if an error has occurred in non-volatile IC memory.

Flashes every 0.25sec during input burnout, overscale or underscale.

ZERO indicator (Yellow):

Lights while in output zero adjustment.

SPAN indicator (Yellow):

Lights while in output span adjustment.

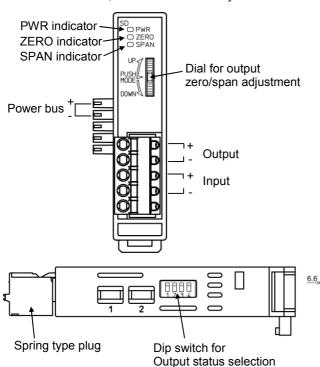
#### Output status selection:

Selects output status Normal/Reverse with DIP switch. NO.1 OFF: Normal, ON: Reverse

Power failure buffer: 30msec

Self diagnosis: The CPU is monitored by watchdog timer,

and when abnormal status is found on the CPU, the unit is restarted by reset.



#### **■** Installation specifications

Power supply : 24V DC Allowable voltage range: 20 to 28V DC Power consumption : Approx. 1.5W

Ambient temperature

-5 to 55°C (23 to 131°F) 35 to 85%RH (non-condensing) Ambient humidity

Weight : Approx. 82g Mounting : DIN rail mounting

(Be sure to use End plates for fixing the unit when the unit is mounted on a DIN rail.)

Maximum linkable units: 90 units

External dimensions : 17.5 (W) x 75 (H) x 85 (D)mm

# ■ Environmental specification

RoHS directive conformity

#### ■ Ferrules

(Phoenix Contact GMBH & CO.)

Insulation sleeve attached: Model Cross sections AI0.25-6BU  $0.2 - 0.25 \text{mm}^2$  $0.25 - 0.34 \text{mm}^2$ AI0.34-8TQ AI0.5-8WH  $0.34 - 0.5 \text{mm}^2$  $0.5 - 0.75 \text{mm}^2$ AI0.75-8GY AI1-8RD  $0.75 - 1.0 \text{mm}^2$ AI1.5-8BK  $1.0 - 1.5 \text{mm}^2$ 

 $1.5 - 2.5 \text{mm}^2$ AI2.5-8BU

Crimping pliers: CRIMPFOX ZA3 **CRIMPFOX UD6** 

# ■ Circuit configuration, Terminal arrangement

