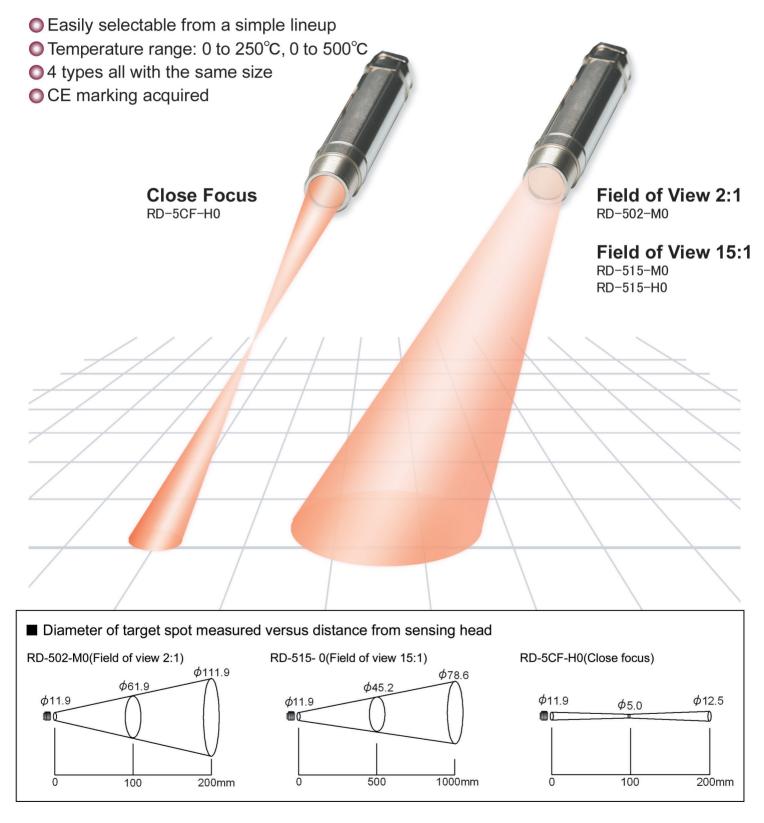
Infrared Temperature Sensor

RD-500 Series





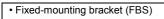
■Model

Field of View		Model	Temperature Range	Output
Field of view	2:1	RD-502-M0	0 to 250°C	DC current: 4 to 20mA DC (2-wire type)
	15:1	RD-515-M0	0 to 250°C	
		RD-515-H0	0 to 500°C	
Close focus		RD-5CF-H0	0 to 500°C	

■Specifications

Specifications			
Accuracy	±1% of reading or ±1°C whichever is greater		
Repeatability	±0.5% of reading or ±0.5°C whichever is greater		
Emissivity	Fixed at 0.95 0.200 to 1.000 [When the emissivity adjuster (PTA, sold separately) is used] 0.200 to 1.000 [When the digital indicating controller (ACS-13A-□/A, sold separately) is used]		
Response	240ms (90% response)		
Spectral Range	8 to 14µm		
Max. Load Resistance	900 Ω (DC current output) (for 24V DC)		
Power Supply	24V DC (Max 28V DC), 25mA		
Ambient Temperature	0 to 70°C		
Ambient Humidity	Max. 95%RH (non-condensing)		
External Dimensions	Φ18 x 103mm (diameter x length)		
Weight	Approx. 100g (Cable included)		
Material	Stainless steel SUS304		
Mounting	Fixed using a mounting bracket (The mounting bracket is sold separately.)		
Drip-proof/Dust-proof	IP65		
Cable Length	1m		

■Accessories Sold Separately





· Adjustable-mounting bracket (ABS)



 Digital indicating controller (Emissivity setting function added) (ACS-13A-\(\superscript{\superscript{A}}\)



• Air purge collar (APSW) (For RD-502)



• Air purge collar (APSN) (For RD-515, RD-5CF)

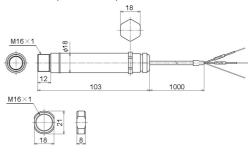


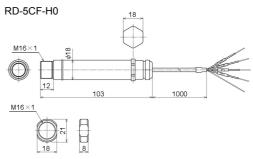
 Power supply for the RD-500 (RDP-24)



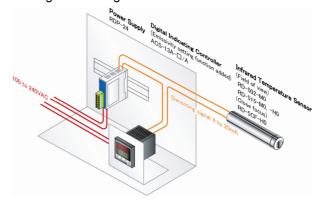
■ External Dimensions (Scale: mm)

RD-502-M0, RD-515-M0, RD-515-H0





■Images of Wiring



The RD-5CF-H0 (close focus) is 4-wire type, but 2 wires are not used.

SHINKO TECHNOS CO., LTD. OVERSEAS DIVISION

Reg. Office: 2-5-1, Senbahigashi, Minoo, Osaka, Japan

URL: http://www.shinko-technos.co.jp Tel: 81-72-727-6100 E-mail: overseas@shinko-technos.co.jp Fax: 81-72-727-7006